Device Racks

Compatible with: Carrier 40 Cart™

Don't need the Baskets in your Carrier 40 Cart? Need to fit bigger devices? Install the device racks. This document will specify the maximum dimensions for a device that will fit in the Carrier 40 Cart with the racks.





Follow the steps below to check your device's compatibility with the Carrier 40 Cart. 40 slot total.



Check where the power inlet is located on your device. Is it on the side or on the rear of your device?

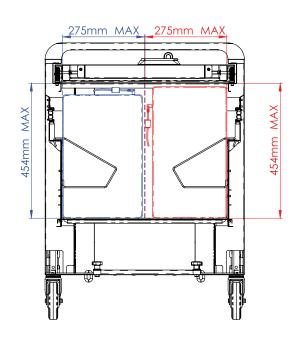


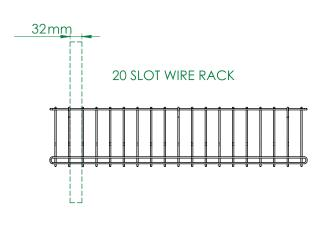
Check your device dimensions.

The measurements should also consider the power outlet plugged into the device (see below).



If your device is smaller than the measurements shown below, your device is compatible.





CART COMPATIBILITY	DESCRIPTION	TOTAL DEVICES PER CART	MAX DIMENSIONS WITH POWER CABLE (mm):
PCL8-10108	Device rack 20 slots	40	454 x 275 x 32

www.pclocs.com.au

Phone: 1300 725 627 sales@pclocs.com.au



Follow the steps below to check your device's compatibility with the Carrier 40 Cart. 36 slot total.



Check where the power inlet is located on your device. Is it on the side or on the rear of your device?

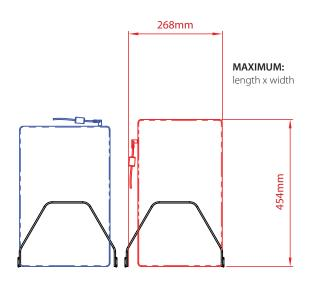


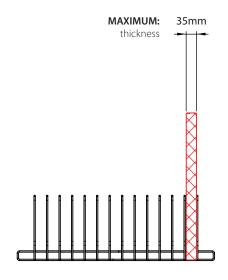
Check your device dimensions.

The measurements should also consider the power outlet plugged into the device (see below).



If your device is smaller than the measurements shown below, your device is compatible.





CART COMPATIBILITY	DESCRIPTION	TOTAL DEVICES PER CART	MAX DIMENSIONS WITH POWER CABLE (mm):
PCL 8106	Device rack 18 slots	36	454 x 268 x 35

www.pclocs.com.au

Phone: 1300 725 627 sales@pclocs.com.au

