Device Racks

Compatible with: Carrier 30 Cart[™]

Don't need the Baskets in your Carrier 30 Cart? Need to fit bigger devices? Install the device rack. This document will specify the maximum dimensions for a device that will fit in the Carrier 30 Cart with the rack.





Follow the steps below to check your device's compatibility with the Carrier 30 Cart. 30 slot total.



Check where the power inlet is located on your device. Is it on the side or on the rear of your device?

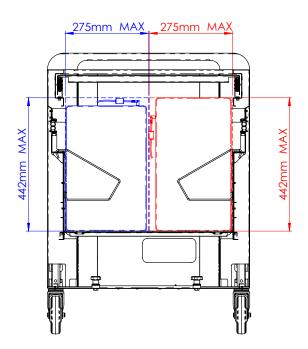



Check your device dimensions.

The measurements should also consider the power outlet plugged into the device (see below).



If your device is smaller than the measurements shown below, your device is compatible.





CART COMPATIBILITY	DESCRIPTION	TOTAL DEVICES PER CART	MAX DIMENSIONS WITH POWER CABLE (mm):
PCL8-10006 & PCL8-10136	Device rack 15 slots	30	442 x 275 x 33.5

www.pclocs.com.au

Phone: 1300 725 627 sales@pclocs.com.au



Follow the steps below to check your device's compatibility with the Carrier 30 Cart. 26 slot total.



Check where the power inlet is located on your device. Is it on the side or on the rear of your device?

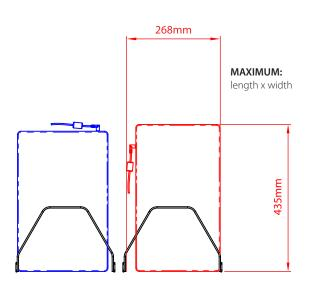


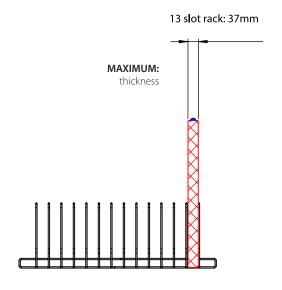
Check your device dimensions.

The measurements should also consider the power outlet plugged into the device (see below).



If your device is smaller than the measurements shown below, your device is compatible.





CART COMPATIBILITY	DESCRIPTION	TOTAL DEVICES PER CART	MAX DIMENSIONS WITH POWER CABLE (mm):
PCL 8012, PCL8-10006 & PCL8-10136	Device rack 13 slots	26	435 x 268 x 37

www.pclocs.com.au

Phone: 1300 725 627 sales@pclocs.com.au

